DP55 **DP55 ELECTRIC ELECTRIC**

BENCH DRILL

- Precise setting of the speed of 500 2600 rpm via digital display
- Quick clamping of the drill into the precision drill chuck
- Integrated laser for precise drilling
- Quick-release clamp for fixing the workpieces
- Powerful **710 W motor**
- 280 mm distance between clamping chuck and table
- Chuck clamping range of 1.5 to 13 mm for maximum drill holes of 13 mm in steel and of 40 mm in wood
- Stable 320 x 305 mm mounting plate







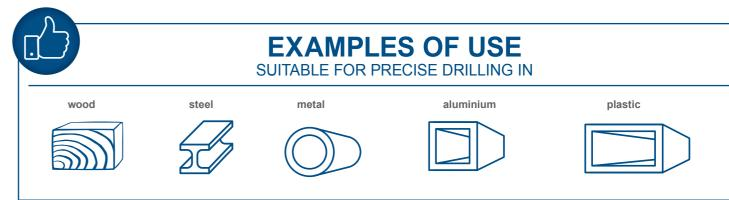



Engine power



380 x 250 x 675 mm
320 x 305 x 30 mm
500 – 2600 rpm
1.5 – 13 mm
70 mm
40 mm
13 mm
electronically controlled
280 mm
220 - 240 V~

LOGISTICAL DATA	
Weight net / gross	8.3 / 9.9 kg
Packaging dimensions	690 x 340 x 220 mm
Article number	5906822901
Barcode	4046664094913
20 Container	558 pcs
40 Container	1218 pcs
40 HQ Container	1458 pcs









Digital display




Precision laser



Variable Speed 500 – 2600 min⁻¹



Quick-clamp screw



Ergonomic handle



Chuck capacity 1,5 - 13 mm



Lightweight

Powerful motor





